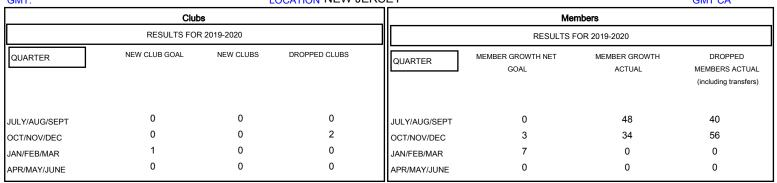
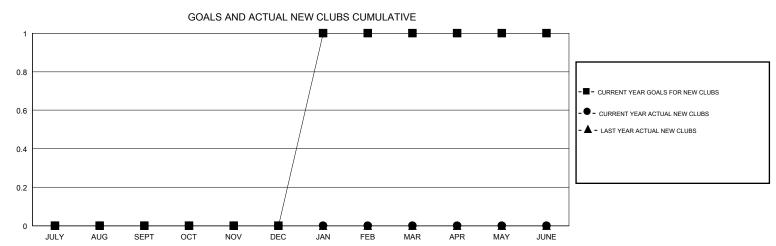
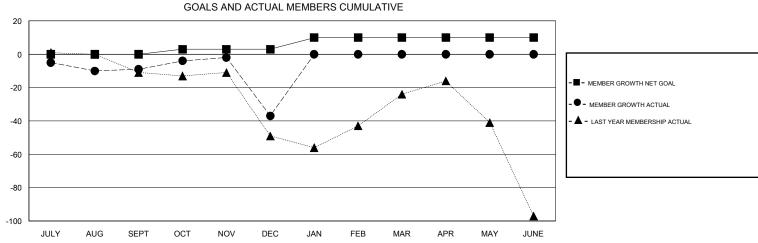
## MONTHLY MEMBERSHIP PROGRESS REPORT

District 16 L

GMT: LOCATION NEW JERSEY GMT CA







DROPPED CLUBS: 2  DROPPED MEMBERS		25 CLUBS OF 63 ADDED 1 OR MORE NEW MEMBERS	GENDER DISTR MALE FEMALE	1,032 (67.32%) 501 (32.68%)	
DECEASED	8	CLICK HERE FOR CUMULATIVE  MEMBERSHIP DATA	TOTAL FAMILY UNIT MEMBERS		201
CLUB CANCELLED OTHER	22 66		FAMILY MEMBERS PAYING HALF DUES		106
TOTAL	96				

Results as of: 12/31/2019